CEPF Quarterly Report Income Statement for 3 Months Ending 09/30/21

evenue - CEPF	Current Year			
Contributions	(25,337)			
Gain/(Loss) on EU Foreign Exchange ¹	(24,811)			
Gain/(Loss) on AFD GCF PPP No 2 Foreign Exchange 1	(526)			
Bank Interest Earned	872			
Total Revenue	(24,465)			

nts by hotspot		ts Awarded ² /21 - 09/30/21	Payments on Grants ³ 07/01/21 - 09/30/21				
Hotspot	FY22 Approved			FY22 Approved			
	Spending Plan	Actual YTD	%	Spending Plan	Actual YTD	%	
Carribean 2	1,500,000	2,000,000	133%	495,000	110,763	229	
Cerrado	-	147,772	0%	700,000	265,684	389	
East Melanesian Islands	-	143,708	0%	1,000,000	366,198	379	
Guinean Forests of West Africa 2	-	-	0%	2,700,000	1,228,988	469	
Indo-Burma 2	-	(2,426)	0%	-	55,564	09	
Indo-Burma 3	2,500,000	1,864,998	75%	2,125,000	722,586	349	
Madagascar & Indian Ocean Islands 2	1,750,000	74,739	4%	510,000	335,764	66	
Mediterranean 2	600,000	827,897	138%	1,850,000	996,695	549	
Mountains of Central Asia	2,000,000	-	0%	1,500,000	271,288	189	
Multiple Hotspots	200,000	-	0%	200,000	65,916	339	
Tropical Andes 3	2,000,000	(206,848)	0%	750,000	(14,665)	-29	
Wallacea 2	1,000,000	-	0%	950,000	142,488	15	
Total Grants	11,550,000	4,849,840	42%	12,780,000	4,547,269	36	

Operational Costs	Spending plan	Actual YTD	%
Operating Costs	3,333,451	622,569	19%
Management Fee	376,592	79,505	21%
Total Operations	3,710,043	702,075	19%
Preparation			%
Total Preparation	165,000	9,491	6%
Special Projects			%
Fundraising	38,771	5,349	14%
Grant Management System & Website ⁴	100,000	-	0%
Total Special Projects	138,771	5,349	4%
Total Expense	15,563,814	5,566,755	36%

Fund Balance at 09/30/21

Total Fund Balance		13.687.065
Due (to)/from Cl		211.271
Grants Payable		(19,789,440
MAVA Foundation (SMG)	80,000	
MAVA Foundation	1,843,687	
Margaret A. Cargill Philanthropies	400,000	
l'Agence Française de Développement	23,282	
Global Environment Facility (CI Project Agency)	265,467	
European Union	1,098,207	
Conservation International	11,401,148	
Accounts Receivable ⁵		15,111,791
Cash and cash equivalents		18,153,442

¹ Gain/(Loss) on Foreign Exchange: Total change and rates by funder: EU (AFD administered) loss of \$24,811.31 from 06/30/21 to 09/30/21 of 1.1904 to 1.1641, cumulative multi-year loss of \$36,613; AFD loss of \$109,300 from 12/14/19 to 09/30/21 of 1.1092 to 1.1641; AFD funds (GCF PPP) loss of \$9,928 from 01/22/19 to 09/30/21 of 1.1370 to 1.1641; AFD funds (GCF PPP #2) loss of \$526 from 06/30/21 to 09/30/21 of 1.1904 to 1.1641.

² Grants Awarded: Amounts are reported based on the countersignature date of the award. Negative amounts represent grant deobligations.

³ Payments on Grants: Includes payments on grants awarded in prior years.

⁴ Upgrade of CEPF grant management system approved by Donor Council in January 2014.

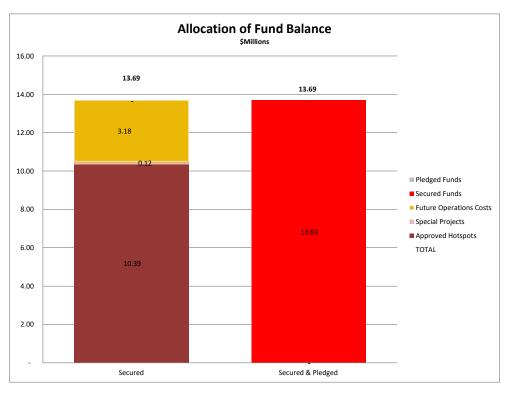
⁵ Accounts Receivable, Dates & Amounts: EU €943,396 (TBD based on spending levels); MAVA \$80,000 (\$80,000 09/30/22); AFD €200,000 (Due upon contract deliverable); MAVA-2182 (TBD - payment schedule is being amended); MACP \$400,000 (240,000 10/01/2022, 160,000 10/01/2023); GEF (CI Project Agency) is invoiced quarterly based on cash projection. CI sponsors costs allocated to its funding directly from its operating account when expensed by CEPF.

Summary of Available Resources as of 09/30/21

Total Available Resources - secured and pledged funds		13,687,065
Total Available for Investment - secured and pledged funds		0
Balance for Investment (Pledged Funds)		-
Preparation	-	
Operations Costs	-	
Pledged Funds ¹ :	-	
Available for Investment (Secured Funds) ²		0
Special Projects	122,957	
Future Operations Costs	3,176,387	
Approved Hotspots	10,387,721	
Preparation	-	
Allocated to:		
Fund Balance		13,687,065
Expenses to Date	343,722,360	
Revenue to Date	357,409,425	

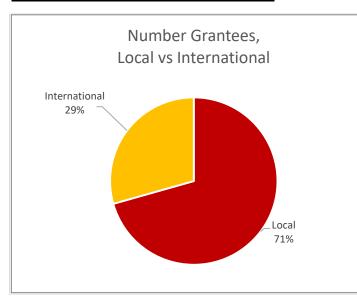
¹ Includes \$14,813,000 from the Government of Japan.

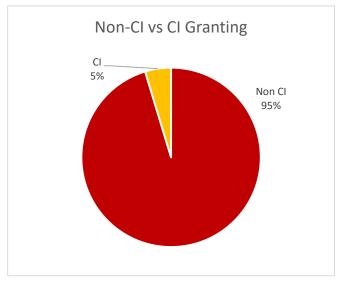
² The secured funds available for investment are fully allocated to planned activities.

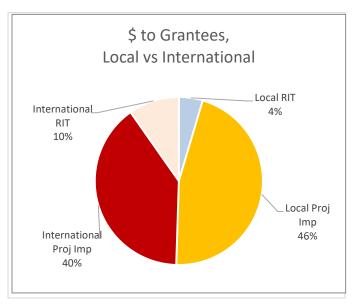


CEPF Phase II & III Grant Portfolio as of 09/30/21

Number of Grantees:1,797Amount Granted (US \$000s):\$ 174,784







CEPF Quarterly Report

Income Statement from Inception to 09/30/21 (US \$000s)

evenue	CEPF I	CEPF II & III	Total		Pledged	\$Millions	0 10	20	30	40 5	0 60	70
l'Agence Française de Développement	0	49,485	49,485		0	AFD						
Conservation International	25,000 0	50,000 33,733	75,000 33,733		0	CI	-				-	
European Union						EU	- 1					
Global Environmental Facility (WB Trust)	25,000	20,000	45,000		0	GEF (WB Trust)	-					
Global Environmental Facility (CI Project Agency) ²	0	10,000	10,000		0	GEF (CI Project Agency)	-					
Government of Japan	24,750	9,875	34,625		0	Japan	-					
MacArthur Foundation	25,000	12,425	37,425		0	MacArthur World Bank	-					
The World Bank	25,000	25,000	50,000		0	Regional Donors	-					
Regional Donors ¹	0	18,697	18,697		0	Interest	-	-				
Interest earned	1,871	1,574	3,444		0	interest					1	
Total Revenue to Date	126,621	230,789	357,409		0				DE II 9. II	II Pledg	od	
							CLFTT		r noch	ii Pieug		
xpense	CEPF I	CEPF II & III	Total	Total	CEPF II & III							
Grants by hotspot	Awarded	Awarded	Awarded	Disbursed	Balance		\$Millions ((2) -	2	4 6 8	10 12	14 16
EPF I only	4 000					E	astern Himala	yas 🖌				
Eastern Himalayas	4,883	0	4,883	4,883	0		ern Mesoamei					
Northern Mesoamerica	7,079	0	7,079	7,079	0		Sundala	and T			_	
Sundaland	9,901	0	9,901	9,901	0		The Philippi				-	
The Philippines	6,970	0	6,970	6,970	0		Atlantic For					
EPF I and CEPF II consolidation							e Floristic Reg					
Atlantic Forest	7,615	2,395	10,010	10,010	0	Cap	Cauca					
Cape Floristic Region	5,966	1,585	7,551	7,551	0	E Archter	& Coastal Fore	E			•	
Caucasus	8,298	990	9,288	9,288	0	E. Arc Mints Guinean Fore						
E. Arc Mnts & Coastal Forests	7,064	1,726	8,790	8,787	0							
Guinean Forests of West Africa	6,165	1,907	8,073	8,073	0		Madagascar &					
Madagascar & IOI	4,170	1,386	5,556	5,556	0	Mountains of		E	1			
Mountains of Southwest China	6,535	1,351	7,886	7,888	0	South	ern Mesoamei	-				
Southern Mesoamerica	5,411	1,636	7,047	7,047	0		Succulent Ka				4	
Succulent Karoo	7,834	1,387	9,221	9,221	0		Tropical And	-	_			
Tropical Andes	6,130	2,157	8,287	8,287	0		hocó-Magdale		-			
Tumbes-Chocó-Magdalena	4,952	1,846	6,798	6,798	0		Caribbean Isla	nds 📕	_			
Consolidation (unallocated)	0	0	0	0	56	Ca	ribbean Island	s II 🛓	_			
EPF II and CEPF III							Cerra	ado 🍷	_			
Caribbean Islands	0	6,873	6,873	6,874	27	East M	lelanesian Islai	nds 📔				
Caribbean Islands II	0	2,000	2,000	111	(2,000)	East	ern Afromonta	ane 🖡				
Cerrado	0	8,030	8,030	7,073	(30)	Guinean Forest	s of West Afric	all 🖡				
East Melanesian Islands	0	8,756	8,756	8,166	244		Indo-Bur	rma 📘			<u>- </u>	
Eastern Afromontane	0	11,975	11,975	11,962	25		Indo-Burm	าอ II 🥛				
Guinean Forests of West Africa II	0	9,985	9,985	8,010	2,015		Indo-Burm	a III 🖡				
Indo-Burma	0	9,657	9,657	9,539	0	м	adagascar & IC	-				i
Indo-Burma II	0	15,436	15,436	15,559	530	Maputaland-P						
Indo-Burma III	0	7,506	7,506	2,308	(506)		Mediterran				<u> </u>	
Madagascar & IOI II	0	12,358	12,358	10,841	182		Mediterranea	-		1 1 1		
Maputaland-Pondoland-Albany	0	6,647	6,647	6,638	3		Neuterranea Nultiple Hotsp					
Mediterranean	0	10,601	10,601	10,566	416		ns of Central A					
Mediterranean II	0	12,385	12,385	7,884	178							
Mountains of Central Asia	0	3,401	3,401	1,532	4,599		nesia-Microne		T			
Multiple Hotspots	0	524	524	452	76		Tropical Ande			1 1 1	•	
Polynesia-Micronesia	0	6,829	6,829	6,829	0		Tropical Ande	1 4				
Tropical Andes II	0	9,416	9,416	9,208	584		Walla					
Tropical Andes III	0	0	0	(15)	3,000		Wallace					
Wallacea	0	6,690	6,690	6,635	160	Western	Ghats & Sri La	nka 🍺	_			
Wallacea II	0	1,293	1,293	440	807							
Western Ghats & Sri Lanka	0	6,055	6,055	6,016	22					led 🔳 Dist		
Total Grants to Date	98,974	174,784	273,757	253,968	10,388		Note: Gre	:y-scal	ne bars d	lenote inact	ve regio	ns
Other Expenses to Date												
Preparation	6,714	5,179	11,894			CEPF Ex	penses	bv	Cate	gorv		
GEF-PPG	0	200	200				ecial projects					
Special Projects	349	2,973	3,321					"				
Operations Costs	17,659	36,891	54,550			16%						
Total Other Expenses to Date	24,722	45,243	69,965			3%			<mark>-</mark> G	Grants \$274M		
									P	reparation \$1	2M	
Total Expense	123,695	220,027	343,722				80%			ecretariat \$5		
							00%		_ 5			
Fund Balance			13,687									

¹ Regional donors include Bloomberg Vibrant Oceans Initiative, Walton Family Foundation, The Margaret A. Cargill Foundation and The Packard Foundation for Wallacea 2; The Margaret A. Cargill Foundation for IndoBurma; MAVA Foundation and The Prince Albert II of Monaco Foundation for the Mediterranean; and The Leona M. and Harry B. Helmsley Charitable Trust for Madagascar & Indian Ocean Islands and Myanmar.

² Full project value of \$10.682M, of which \$10M is direct support to CEPF program.